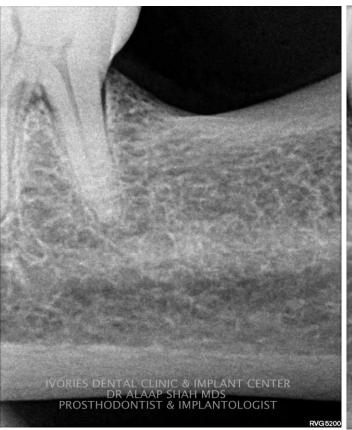
"Why would a patient ever get motivated to get replacement for a missing 2<sup>nd</sup> molar, partial edentulism being a painless disease?"

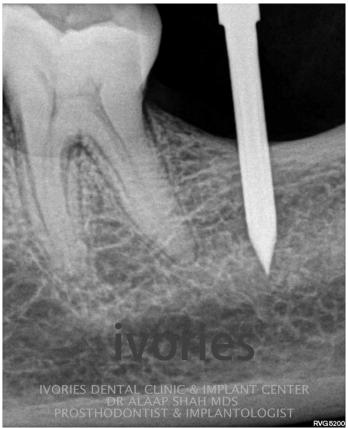
Sharing a case journey of modest Endondontics to conservative prosthodontics to implant dentistry!

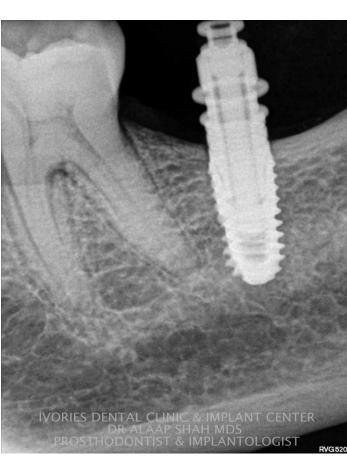


#### Surgical phase 1 implant placement; TWO STAGE SUBMERGED HEALING PROTOCOL for tooth no. 37 OSSTEM TS III, 4.5 / 8.5

## DR ALAAP SHAH MDS PROSTHODONTIST & IMPLANTOLOGIST







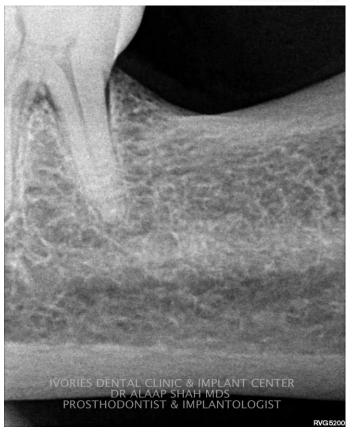
### Prosthetic phase 1&2 after 4 months

What motivated the patient to go for replacement of 37 ?!

## Chief complain ; pain irt upper left quadrant







Baseline radiographs Supra-eruption of 27 and 28 and missing 37

```
Plan 1;
Extraction 27 28
Implant supported restoration 27, 37
```

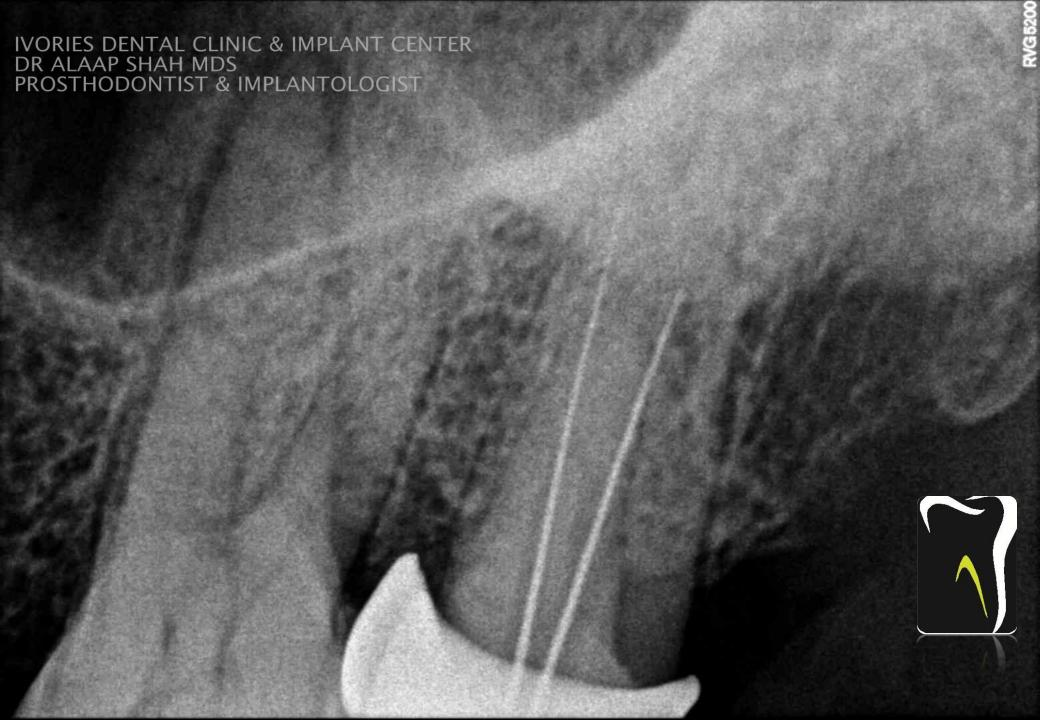
```
Plan 2;
Extraction 28,
Endodontic treatment 27,
occlusal correction and Onlay restoration 27, implant supported
restoration 37
```

Plan 2 opted!









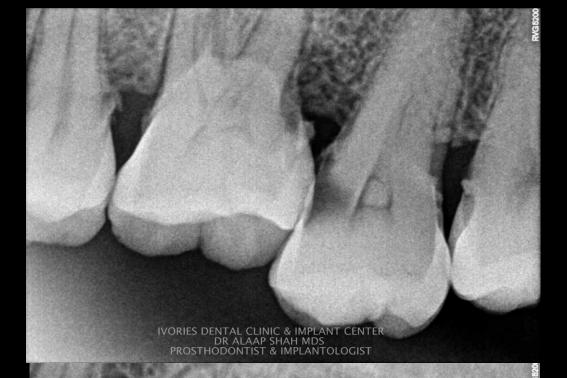












IVORIES DENTAL CLINIC & IMPLANT CENTER
DR ALAAP SHAH MDS
PROST HODONTIST & IMPLANTO LOGIST

Pre-op

Vs

post-op



#### **Conserative Prosthodontics With Emax Onlay**

As a post endodontic restoration

Instead of giving full coverage crowns













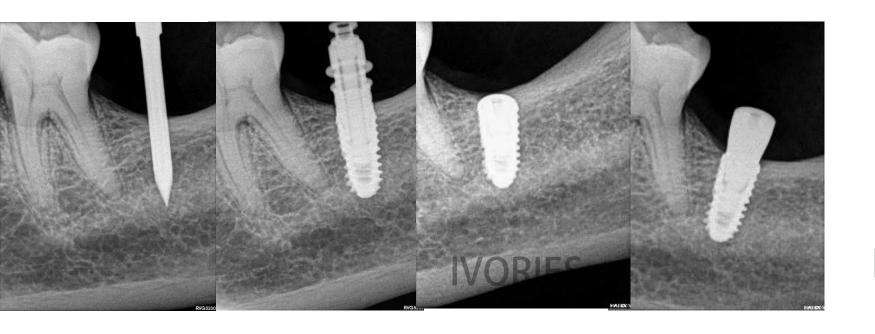
## Prosthetic phase of tooth no. 37

1&2 after 4 months





# Baseline – Surgical – prosthetic radiographic views



**IVORIES** 









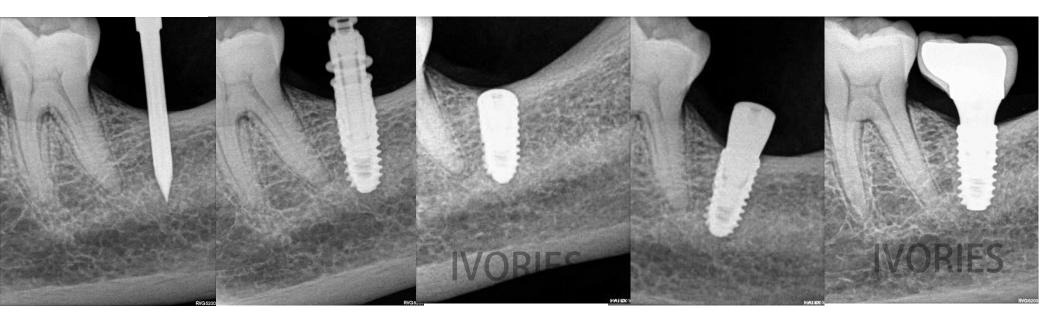


-





# Baseline – Surgical – prosthetic radiographic views



### Thank you for your time & attention

